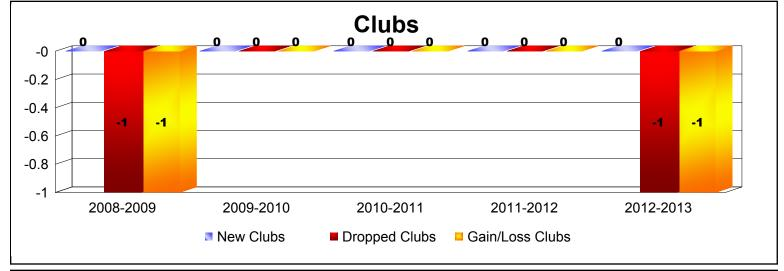
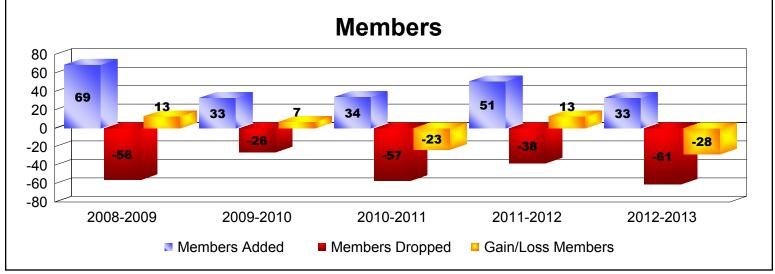
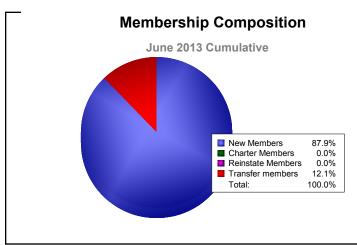
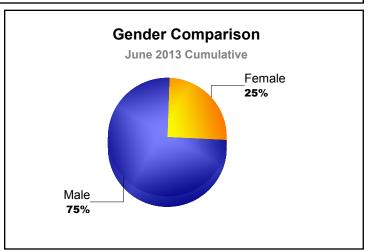
District 105 W WALES As of June 2013 Cumulative

Year	New Clubs	Dropped Clubs	Gain/ Loss Clubs	New Members	Charter Members	Reinstate Members	Transfer Members	Total Member Added	Total Members Dropped	Gain/ Loss Members
2008-2009	0	-1	-1	57	0	0	12	69	-56	13
2009-2010	0	0	0	29	0	0	4	33	-26	7
2010-2011	0	0	0	27	0	3	4	34	-57	-23
2011-2012	0	0	0	46	0	1	4	51	-38	13
2012-2013	0	-1	-1	29	0	0	4	33	-61	-28
Average	0	0	0	38	0	1	6	44	-48	-4









Year	New Clubs	Dropped Clubs	Gain/ Loss Clubs	New Members	Charter Members	Reinstate Members	Transfer Members	Total Member Added	Total Members Dropped	Gain/ Loss Members
2008-2009	0	0	0	68	0	1	1	70	-34	36
2009-2010	0	0	0	32	0	1	2	35	-52	-17
2010-2011	0	0	0	38	0	3	4	45	-50	-5
2011-2012	0	0	0	45	0	2	11	58	-49	9
2012-2013	0	-2	-2	53	0	0	4	57	-66	-9
Average	0	0	0	47	0	1	4	53	-50	3

